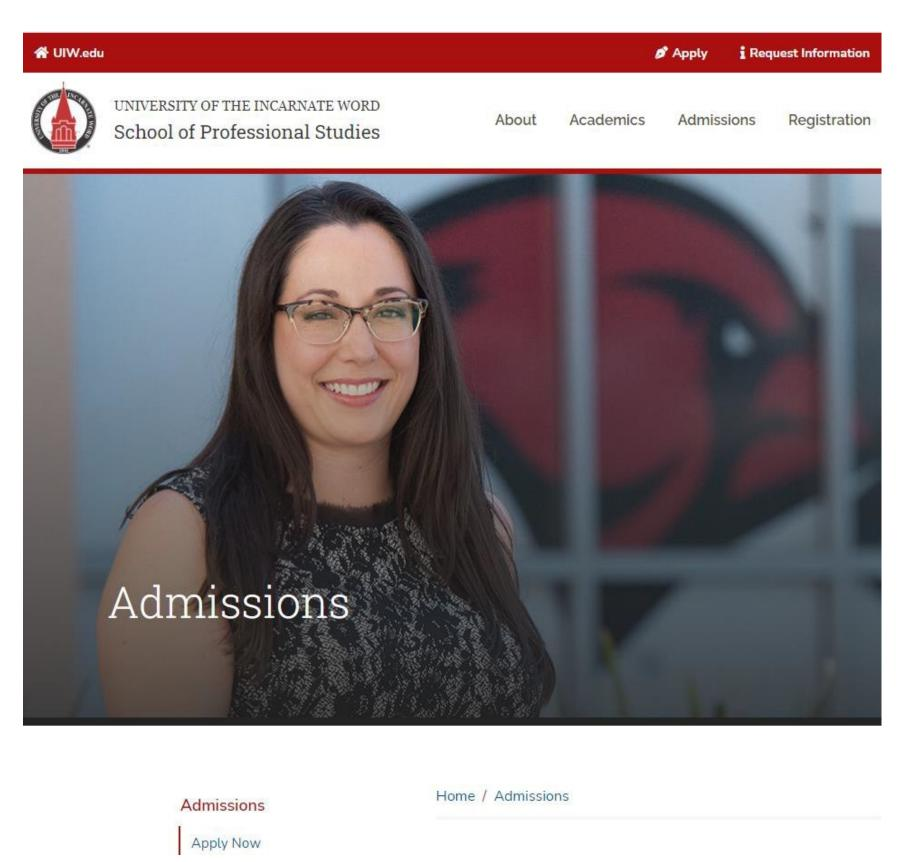


How to Apply Using the City of Dallas
Tuition Discount Program

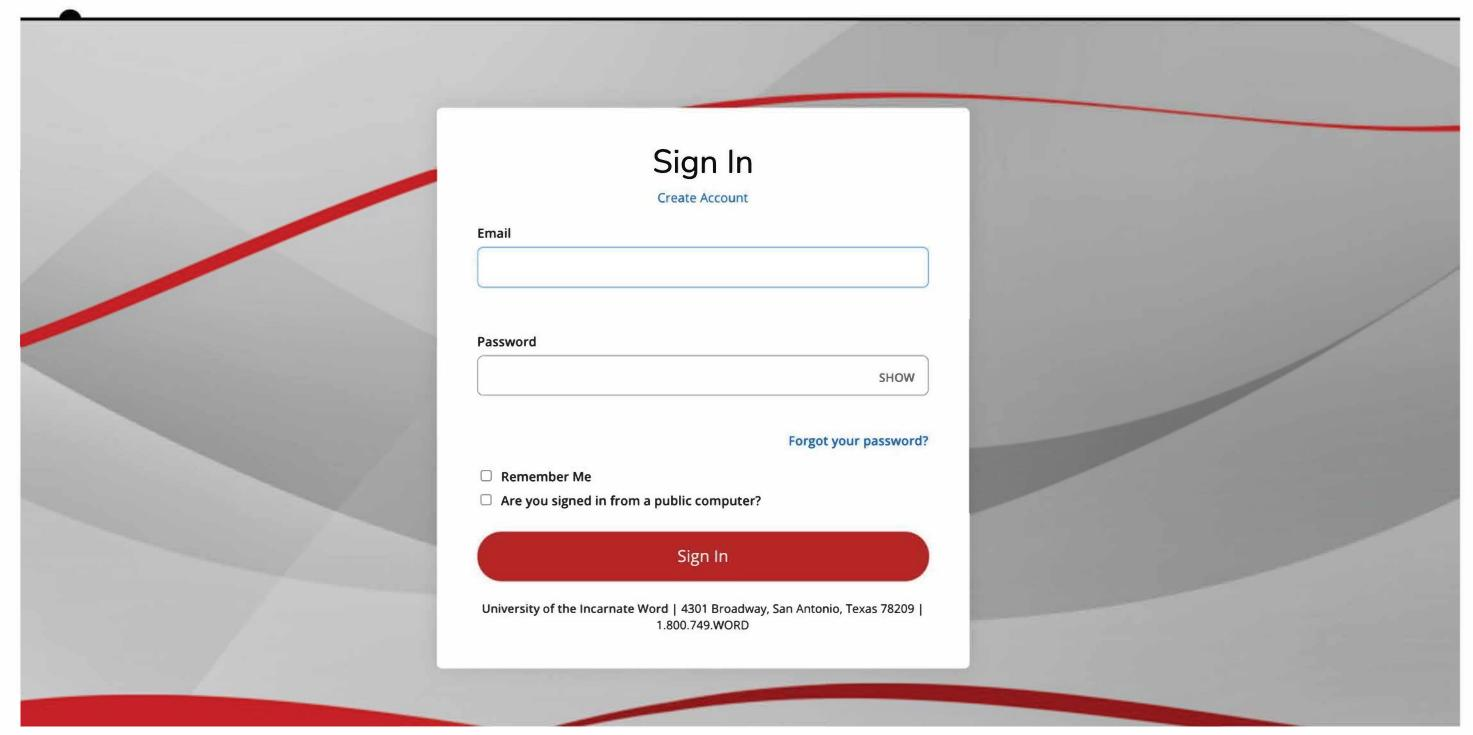
Step 1: Go to https://sps.uiw.edu/admissions



Step 2: Click on

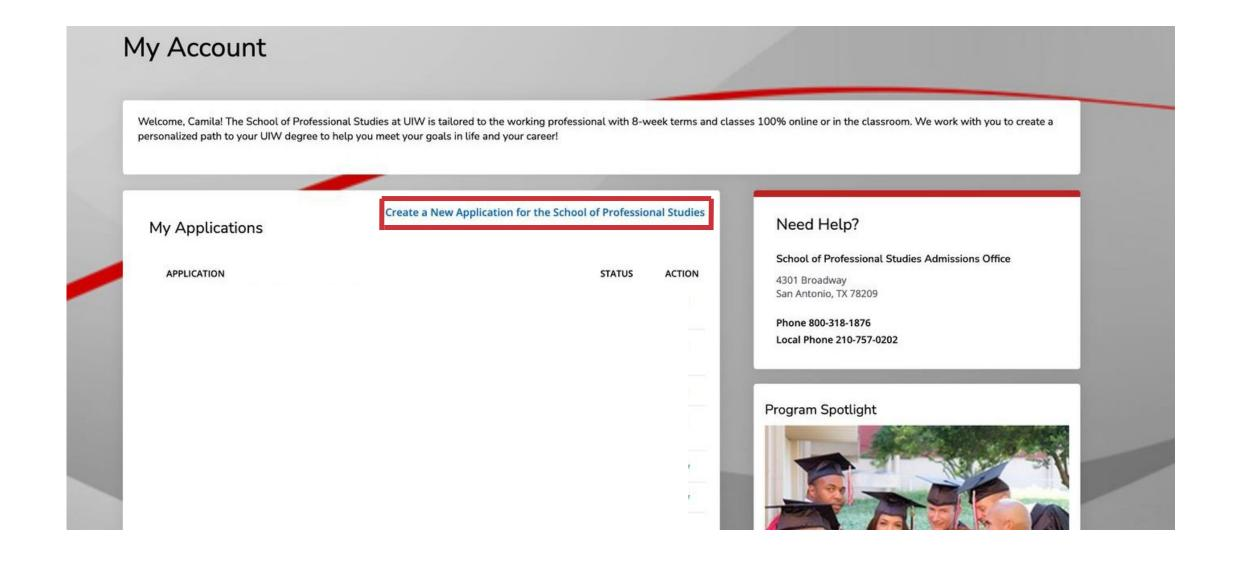
"Apply Now"

Shortcut: Go directly to https://uiw.elluciancrmrecruit.com/ApplyEAP/



Create a UIW application account, if you don't have one already, or sign into your current account.

## School of Professional Studies



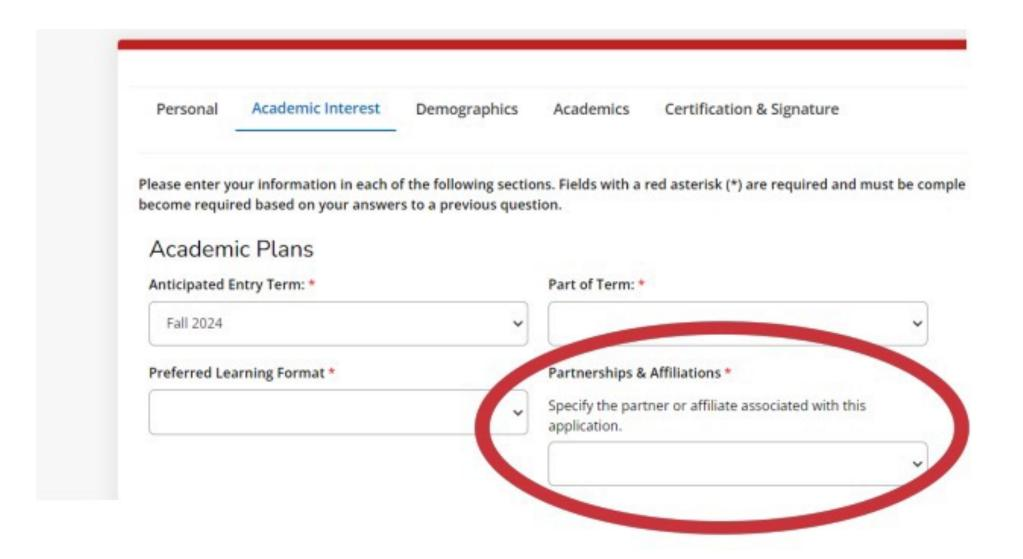
Create a new application or complete a started application, if you have already started one.

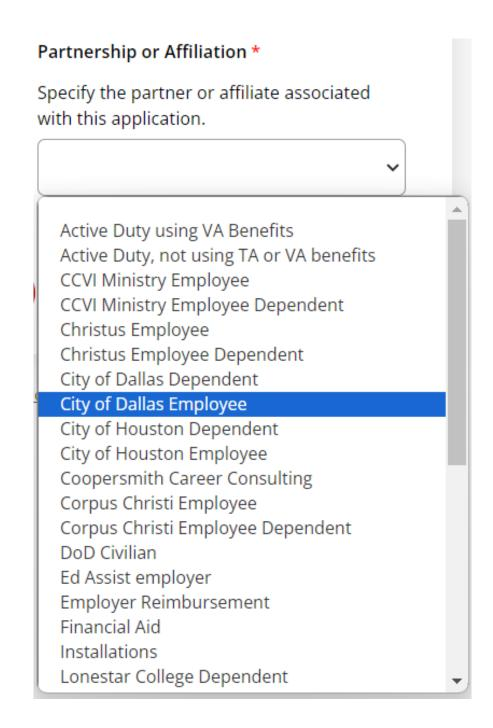
## School of Professional Studies

Personal	Academic Interest	Demographics	Academics	Certification & Signature	
				ed asterisk (*) are required and must be completed before you can submit s to a previous question.	your
Name					
Prefix					
		•			
First Name	· 1		Middle Name		
Please use legal name.					
Last Name *			Former Last Na	ame	
Please use le	gal name.				
Suffix			Gender *		
		~		•	
Birth Date *			Shirt Size		
(mm/dd/yyyy	<i>(</i> )				
				~	
Marital State	us				
		~			

Fill out application information on each tab.

## On the application, fill out the 'Partnerships & Affiliations' under the 'Academic Interest' tab and select 'City of Dallas Employee' or 'City of Dallas Dependent'.





Fill in Academic Interest information.
Select <u>City of Dallas Employee</u> or <u>City of Dallas Dependent.</u>

## Now that you have applied:

- 1. Submit Required Documents.
  - School of Professional Studies (Online Degrees): sps.uiw.edu/admissions/index.html
- 2. Look for Your Acceptance Letter.
- 3. Complete and return the City of Dallas Tuition Discount Program Form to <a href="mailto:eapapply@uiwtx.edu">eapapply@uiwtx.edu</a>.
- 4. Attend Student Orientation.
- 5. Register For Classes.
- 6. Keep Going Strong to Graduation!

For any questions reach out to <a href="mailto:eapadmission@uiwtx.edu">eapadmission@uiwtx.edu</a> or (210) 757-0202.