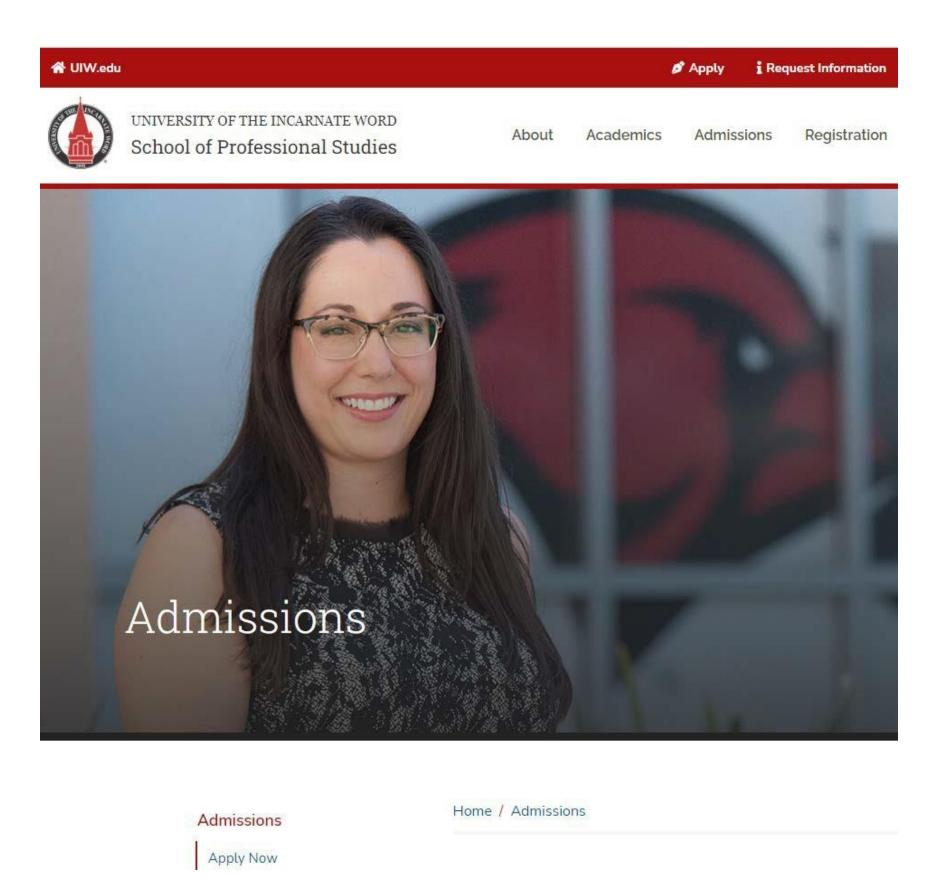


How to Apply Using the USAA Tuition Discount Program

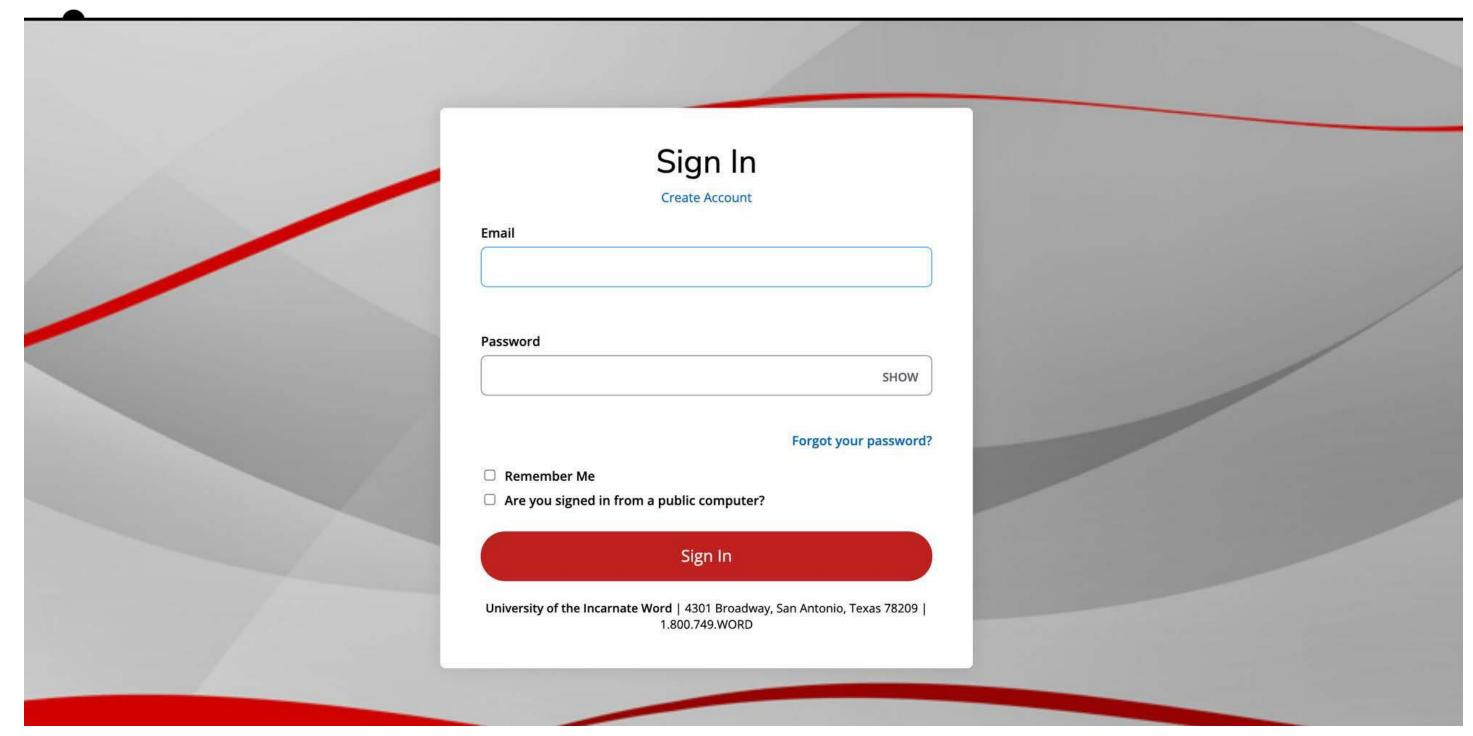
Step 1: Go to https://sps.uiw.edu/admissions



Step 2: Click on

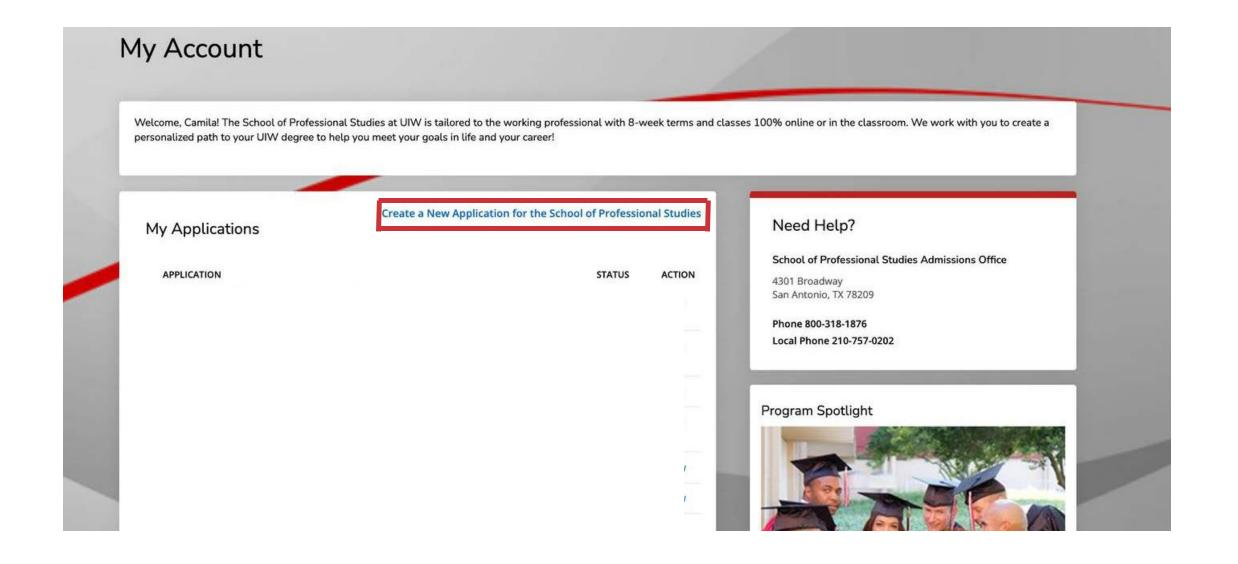
"Apply Now"

Shortcut: Go directly to https://uiw.elluciancrmrecruit.com/ApplyEAP/



Create a UIW application account, if you don't have one already, or sign into your current account.

School of Professional Studies



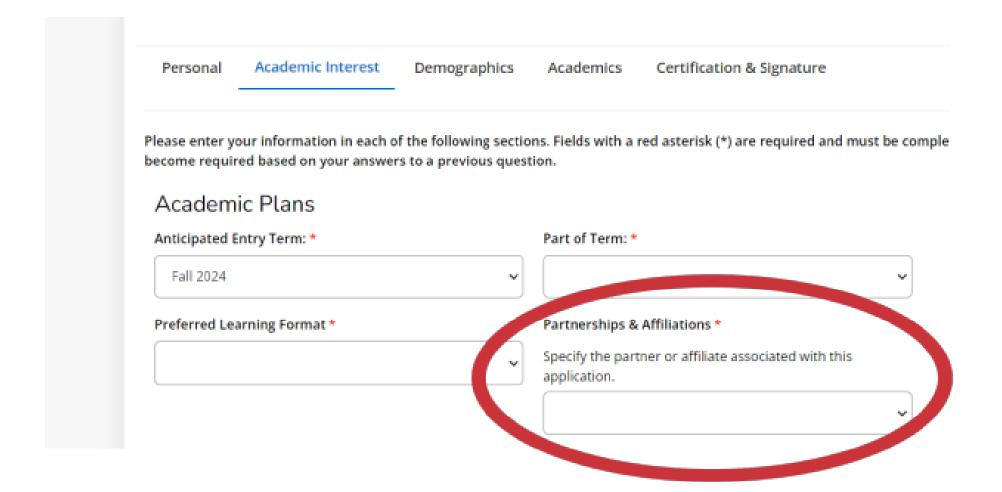
Create a new application or complete a started application, if you have already started one.

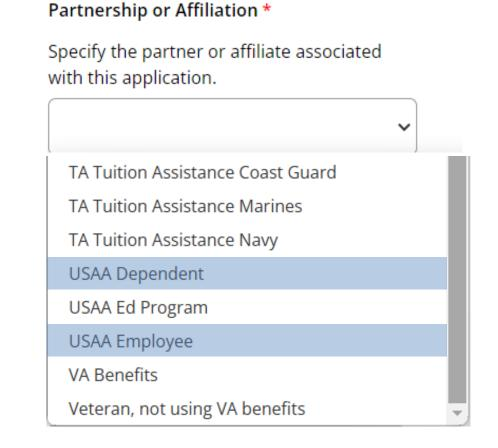
School of Professional Studies

Personal	Academic Interest	Demographics	Academics	Certification & Signature
				ed asterisk (*) are required and must be completed before you can submit yours to a previous question.
Name				
Prefix				
		~		
First Name *			Middle Name	
Please use legal name.				
Last Name *		Former Last N	ame	
Please use le	egal name.			
Suffix			Gender *	
		~		~
Birth Date *		Shirt Size		
(mm/dd/yyyy	y)			
				~
Marital State	us			
		~		

Fill out application information.

On the application, fill out the 'Partnerships & Affiliations' under the 'Academic Interest' tab and select 'USAA Employee' or 'USAA Dependent'.





Fill in Academic Interest information.
Select <u>USAA Employee</u> or <u>USAA Dependent</u>.

Now that you have applied:

- 1. Submit Required Documents.
 - School of Professional Studies (Online Degrees): sps.uiw.edu/admissions/index.html
- 2. Look for Your Acceptance Letter.
- 3. Complete and return the USAA Tuition Discount Program Form to eapapply@uiwtx.edu.
- 4. Attend Student Orientation.
- 5. Register For Classes.
- 6. Keep Going Strong to Graduation!

For any questions reach out to eapadmission@uiwtx.edu or (210) 757-0202.