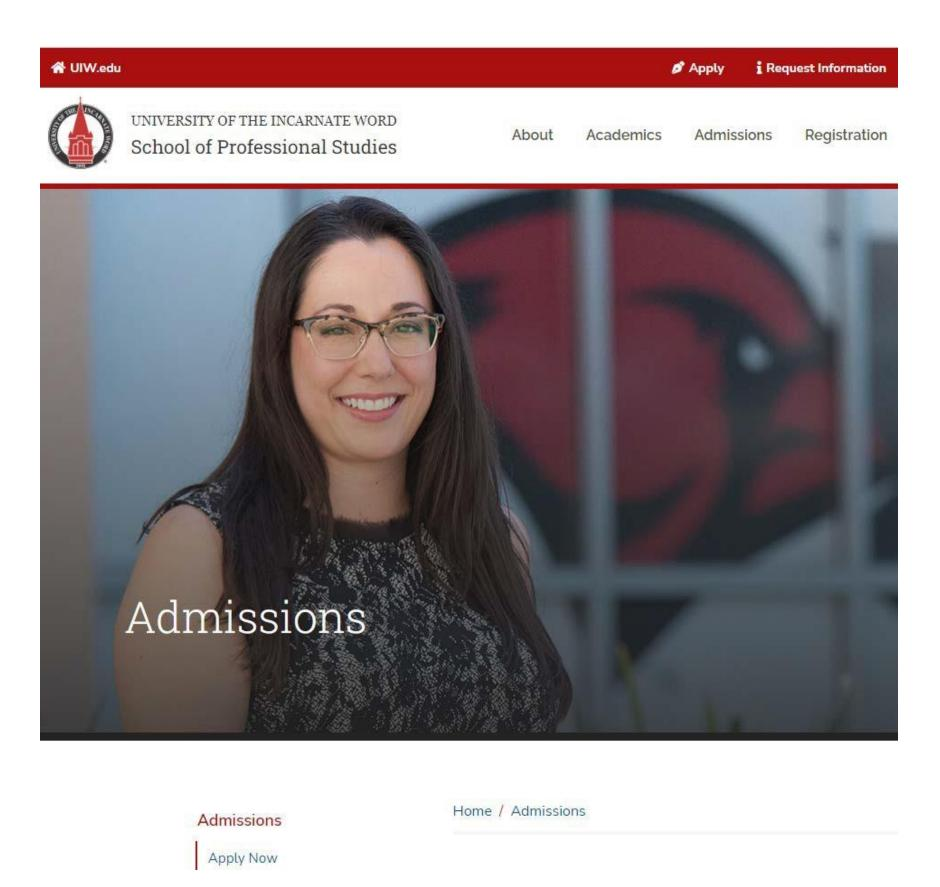


How to Apply Using the STRIC Tuition Discount Program

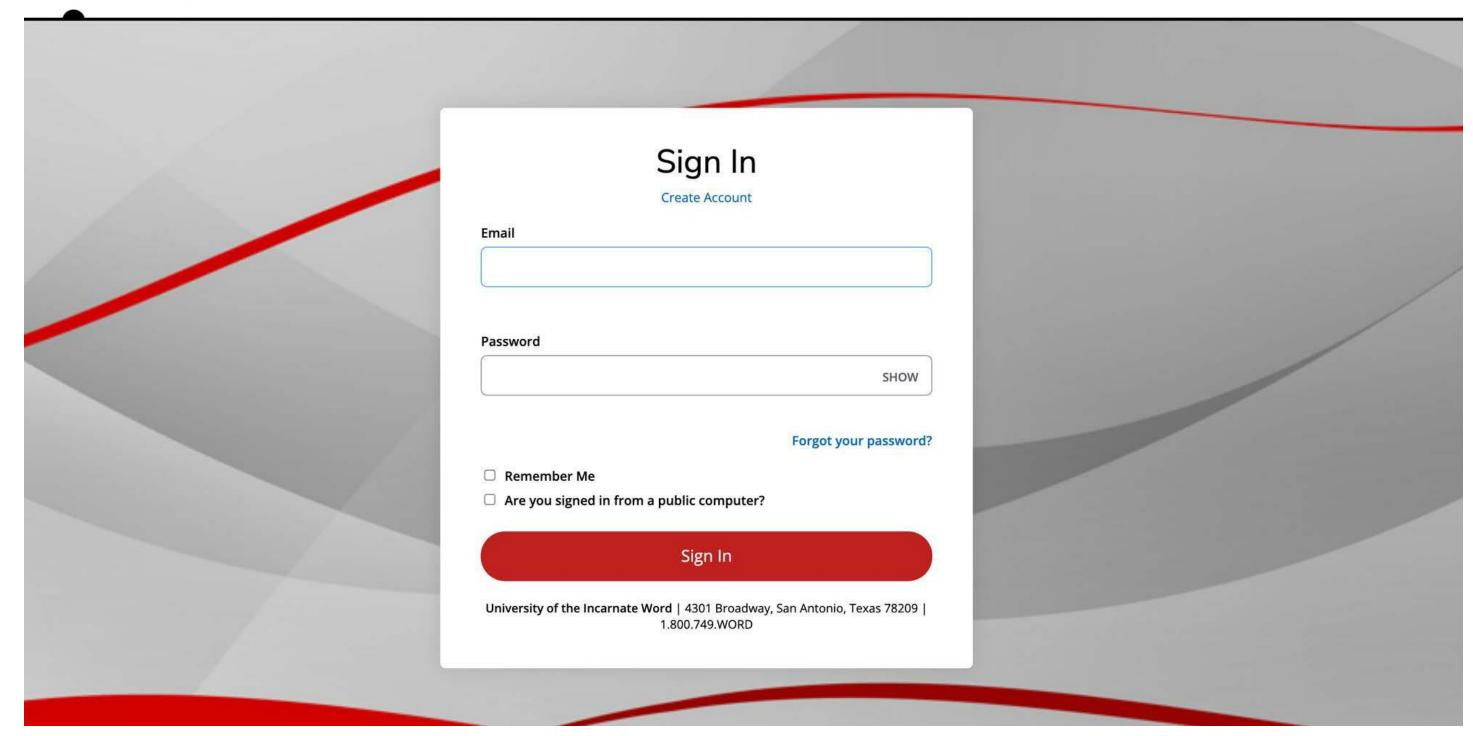
Step 1: Go to https://sps.uiw.edu/admissions



Step 2: Click on

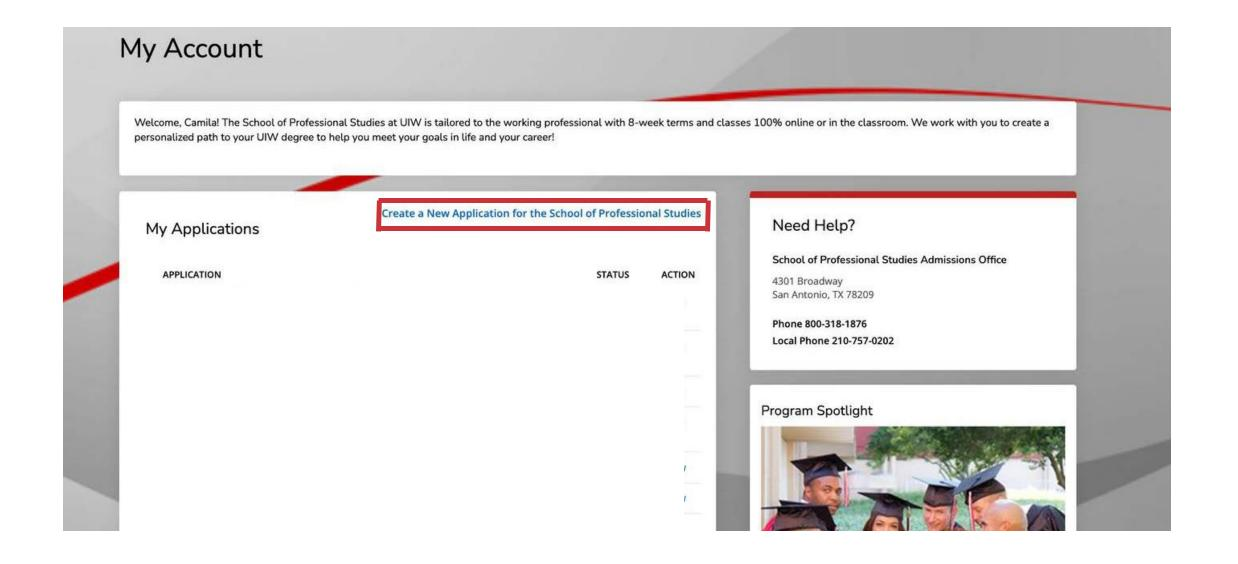
"Apply Now"

Shortcut: Go directly to https://uiw.elluciancrmrecruit.com/ApplyEAP/



Create a UIW application account, if you don't have one already, or sign into your current account.

School of Professional Studies



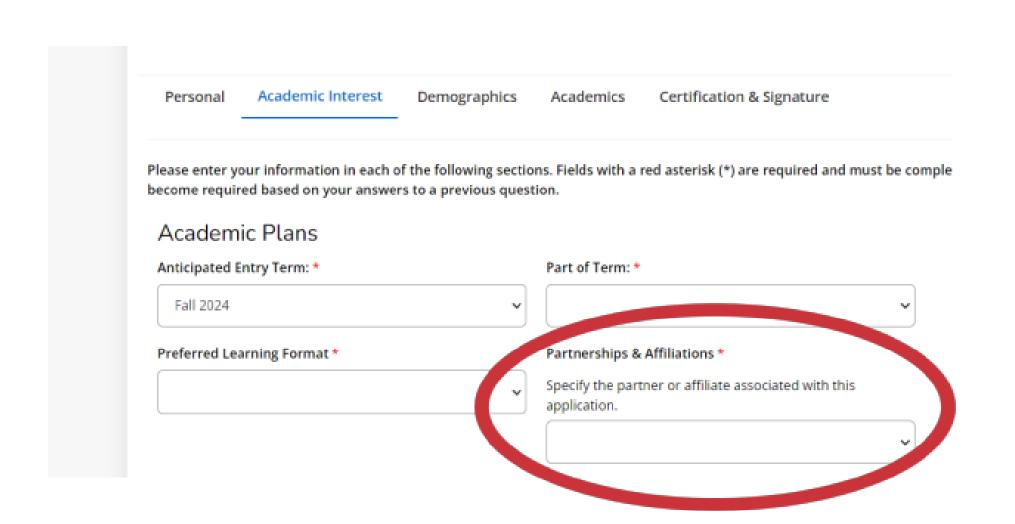
Create a new application or complete a started application, if you have already started one.

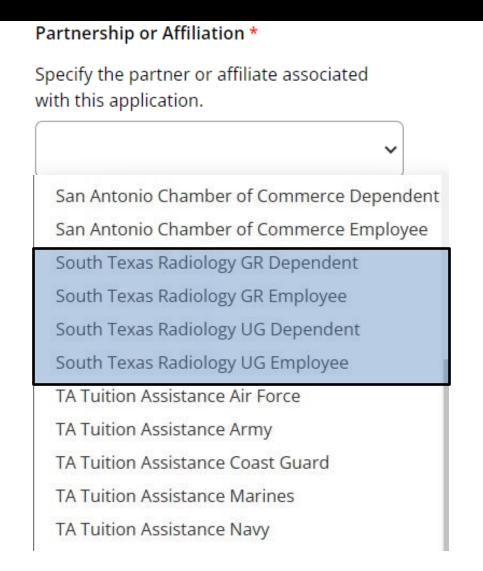
School of Professional Studies

Personal	Academic Interest	Demographics	Academics	Certification & Signature
				ed asterisk (*) are required and must be completed before you can submit you is to a previous question.
Name				
Prefix				
		~		
First Name *			Middle Name	
Please use legal name.				
Last Name *		Former Last N	ame	
Please use le	egal name.			
Suffix			Gender *	
		~		~
Birth Date *		Shirt Size		
(mm/dd/yyyy	0			
				~
Marital Statu	us			
		~		

Fill out application information.

On the application, fill out the 'Partnerships & Affiliations' under the 'Academic Interest' tab and select 'South Texas Radiology GR Employee/Dependent' or 'South Texas Radiology UG Employee/Dependent'.





Fill in Academic Interest information.

Select South Texas Radiology GR Employee or South Texas Radiology GR Dependent for Graduate programs.

Or

Select South Texas Radiology UG Employee or South Texas Radiology UG Dependent for Undergraduate programs.

Now that you have applied:

- 1. Submit Required Documents.
 - School of Professional Studies (Online Degrees): sps.uiw.edu/admissions/index.html
- 2. Look for Your Acceptance Letter.
- 3. Complete and return the South Texas Radiology Imaging Centers (STRIC) Tuition Discount Program Form to eapapply@uiwtx.edu.
- 4. Attend Student Orientation.
- 5. Register For Classes.
- 6. Keep Going Strong to Graduation!

For any questions reach out to <u>eapadmission@uiwtx.edu</u> or (210) 757-0202.